#### The New Miraj Education Society's

#### KANYA MAHAVIDYALAYA, MIRAJ





2.3.1 Student Centric Methods, such as experiential learning, participative learning and problem-solving methodologies used for enhancing learning experiences using ICT tools

# Brochure of Teaching Methods Adopted by the Institution

#### The New Miraj Education Society's

# KANYA MAHAVIDYALAYA, MIRAJ

# **Teaching Methods Adopted**



**Participative** 

**Experiential** 

Field Works/Survey

**Computer Assisted Learning** 

**UG/PG Project Work** 

**Training Programmes** 

**Mock Interviews** 

**Study Tours** 

**Internships** 

**ICT Training** 

Screening

**Mock Teaching** 

**Problem Solving** 

Seminar

**Presentations** 

**Group Discussions** 

**Guest Lectures** 

**Avishkar Research Work** 

**Recitation Competition** 

**Cultural Programme** 

Quiz (Online/Offline)

**Elocution, Essay Writing** 

**Slogan Competition** 

**Drawing, Painting** 

Handwriting, Compering

**Writing for College Periodical** 

Tests

**Assignments** 

**Group Discussions** 

Offline/Online Quizzes

**Oral Question Answering** 

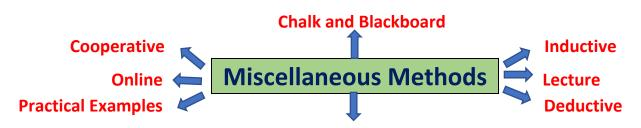
**Solving Numerical** 

Debate

**Question Bank Solution** 

**Outreached Activities** 

**Projects** 



**Providing Additional Study Material** 

#### 2.3.1 Student Centric Methods

# USE OF ICT FOR ENHANCING LEARNING EXPERIENCE

# The New Miraj Education Society, Miraj Affiliated to Shivaji University, Kolhapur

# KANYA MAHAVIDYALAYA, MIRAJ

Post Box No. 29, Shivaji Road, Miraj - 416 410. (Dist. Sangli)

Email: kanyamahavidyalayamiraj@gmail.com

Website: kmmiraj.org

Ref. No.:

Date:

#### USE OF ICT TOOLS FOR ENHANCING LEARNING EXPERIENCES

The teachers of our institute use the following e-learning resources for effective teaching and to enhance the learning experience

- 1. PowerPoint Presentation
- 2. Teaching with Zoom Meeting and Google Meet App
- 3. Google Classroom
- 4. Blogs of various departments
- **5.** YouTube Channels
- **6.** College Facebook Page and Facebook Groups
- 7. Teaching with Teach mint App
- 8. Screening
- 9. E-content/YouTube Videos
- 10. WhatsApp Groups

Some sample citation is enclosed here.

### **PowerPoint Presentation**



**Department of Commerce** 



**Department of Political Science** 

#### **PowerPoint Presentation**

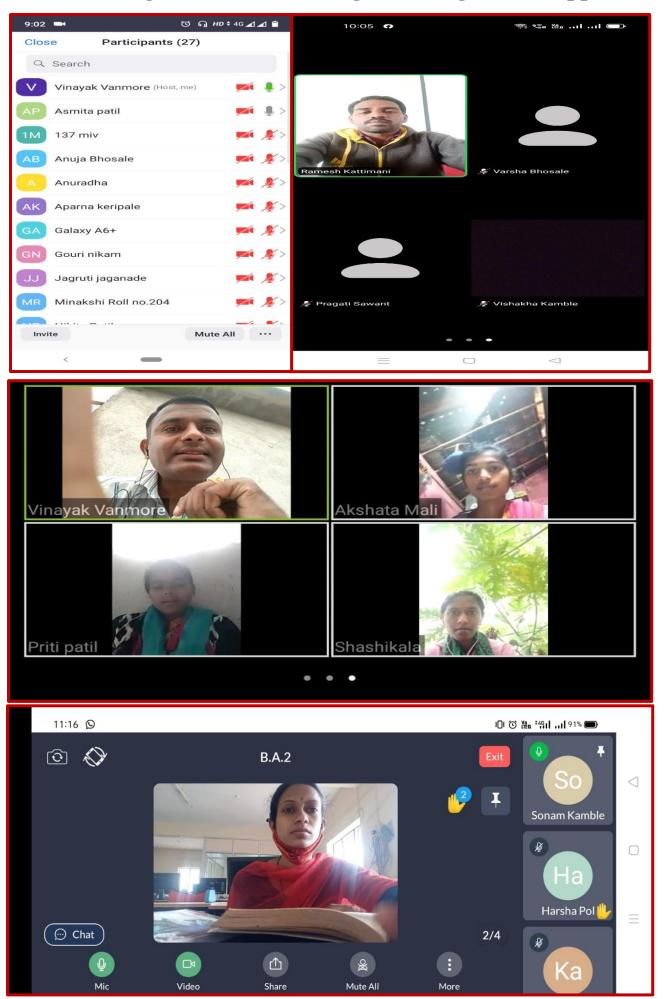


**PPT Presentation Training for students** 

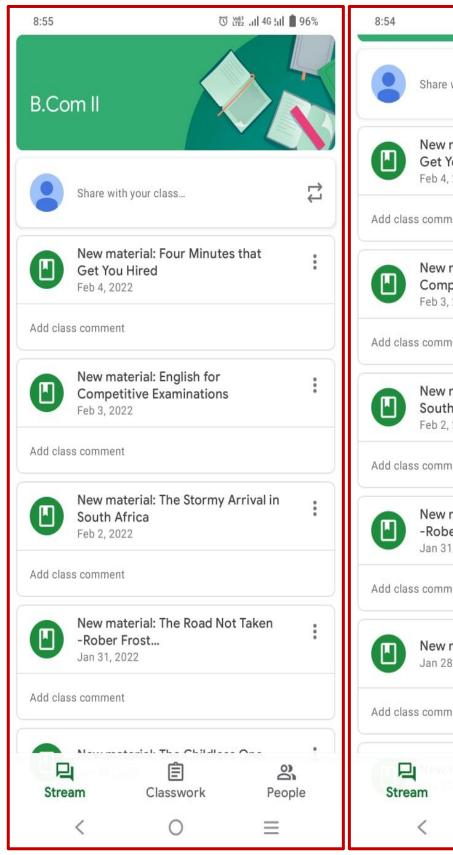


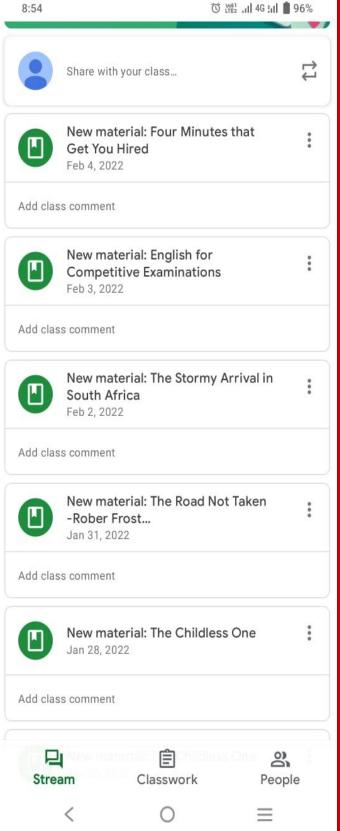
**Department of Psychology** 

#### **Teaching with Zoom Meeting and Google Meet App**

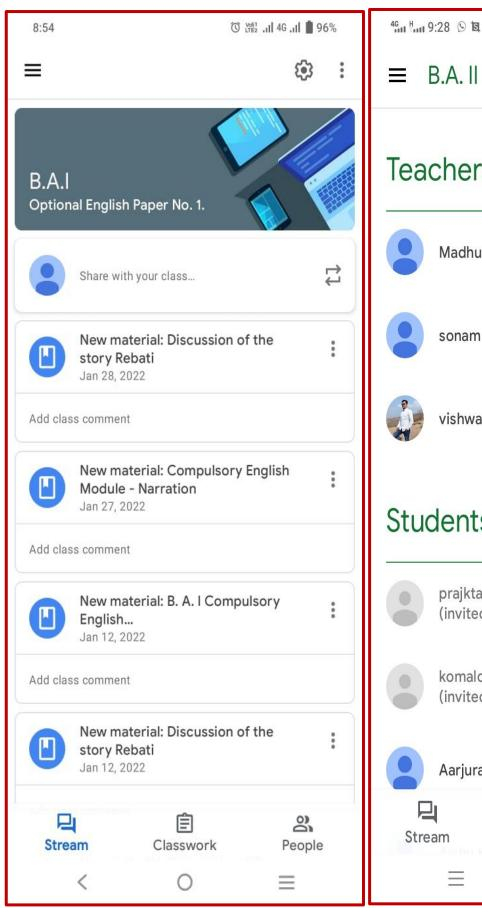


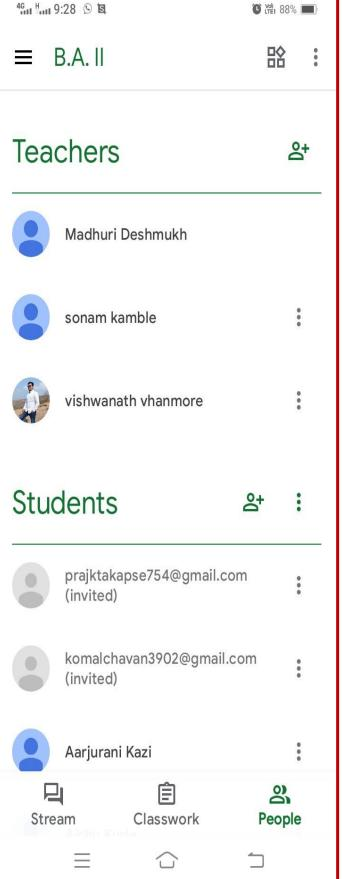
#### **Google Classroom**





#### **Google Classroom**

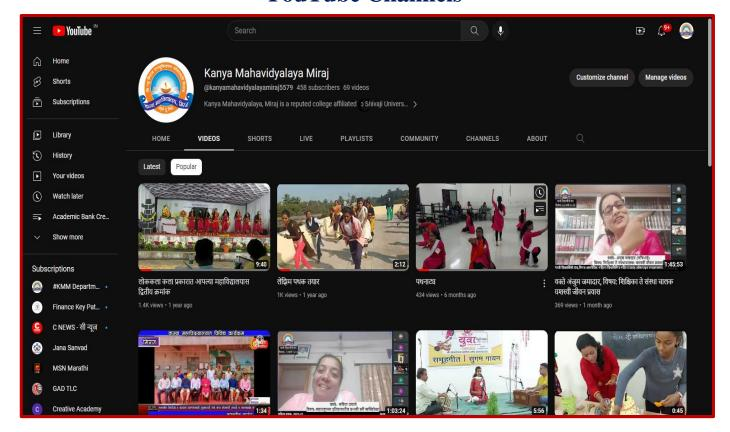




# **Blogs of various departments**

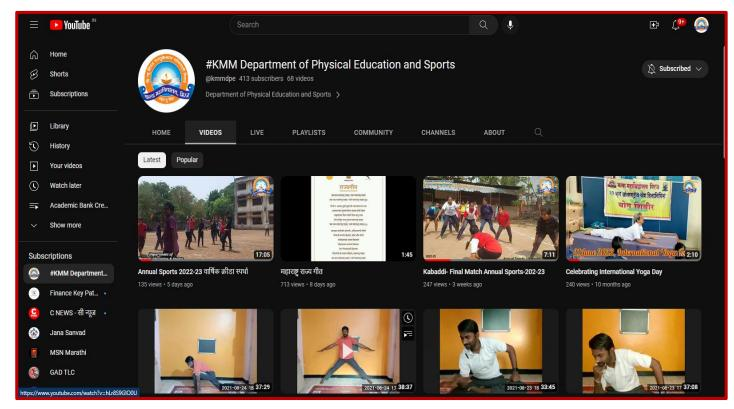
Sr. No.	Department Blog Name	Link
1	Department of Physical Education and Sports	<u>Click Here</u>
2	Department of Hindi	Click Here
3	Department of Marathi	<u>Click Here</u>
4	Department of English	Click Here
5	Department of Economics	<u>Click Here</u>
6	Department of Commerce	Click Here
7	Department of Sociology	<u>Click Here</u>
8	Department of History	<u>Click Here</u>
9	Department of Psychology	<u>Click Here</u>
10	Department of Career Guidance and Counseling Cell	Click Here
11	Department of National Service Scheme (NSS)	Click Here
12	Department of Sanskrit	Click Here
13	Department of Music	<u>Click Here</u>
14	Department of Geography	Click Here
15	Department of Political Science	<u>Click Here</u>
16	Department of National Cadet Corps (NCC)	Click Here

#### YouTube Channels



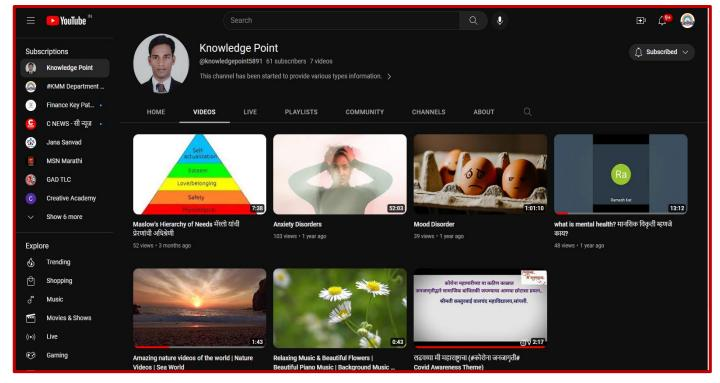
College YouTube Channel

Link: https://www.youtube.com/@kanyamahavidyalayamiraj5579



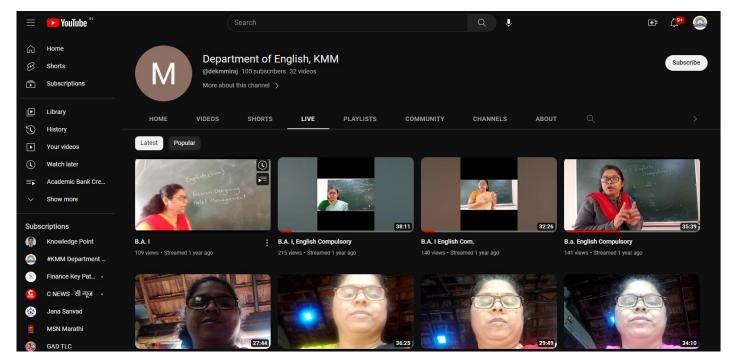
**Department of Physical Education and Sports** 

Link: https://www.youtube.com/@kmmdpe



**Department of Psychology** 

Link: https://www.youtube.com/@knowledgepoint5891

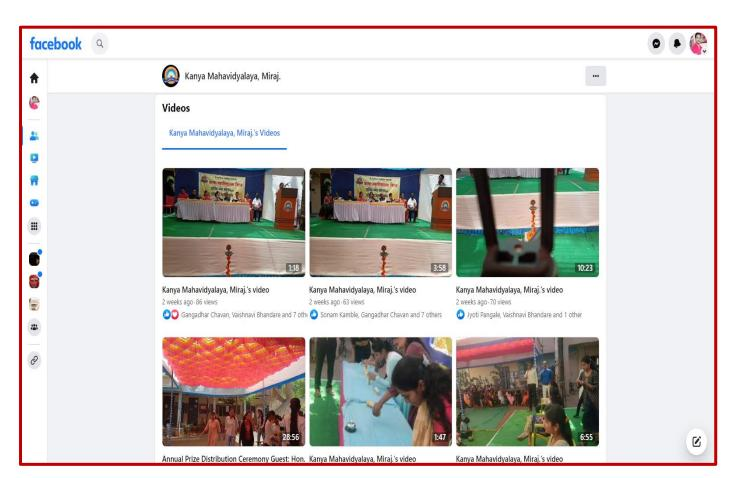


**Department of English** 

Link: https://www.youtube.com/@madhurideshmukh6224/streams

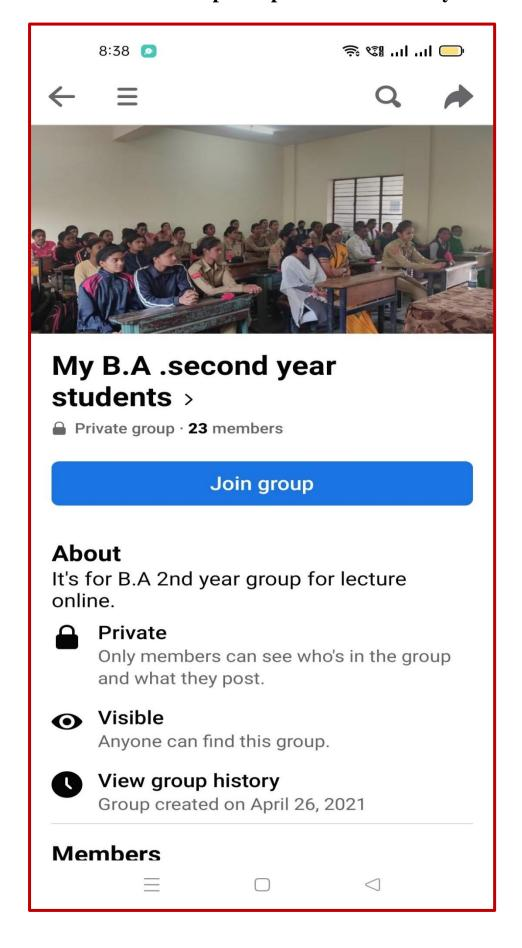
#### **College Facebook Page and Facebook Page**





Link: https://www.facebook.com/kanyamahavidyalayamiraj

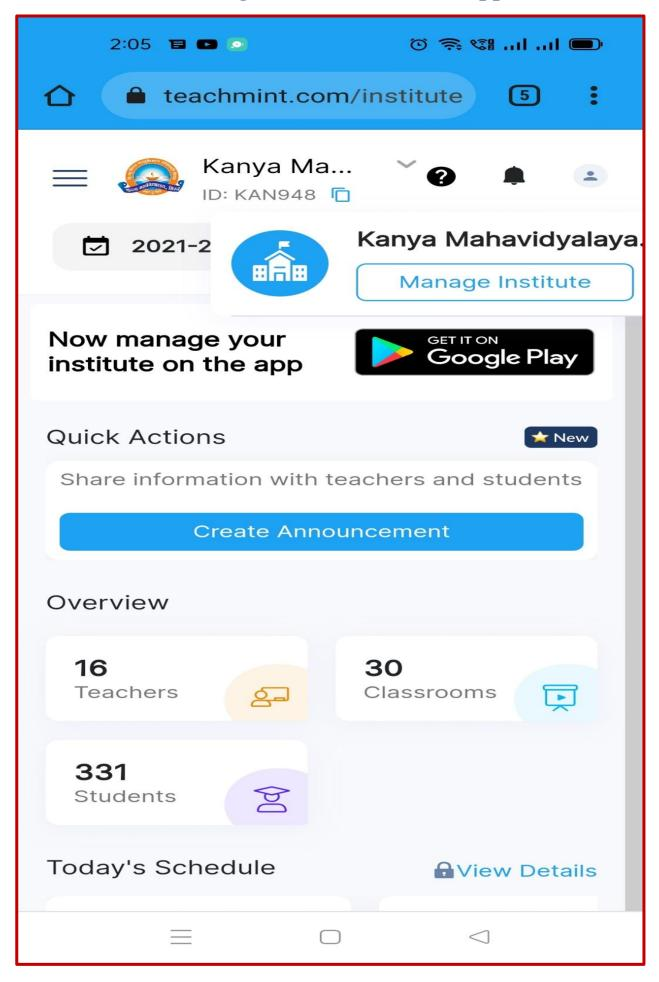
#### **Facebook Group – Department of History**

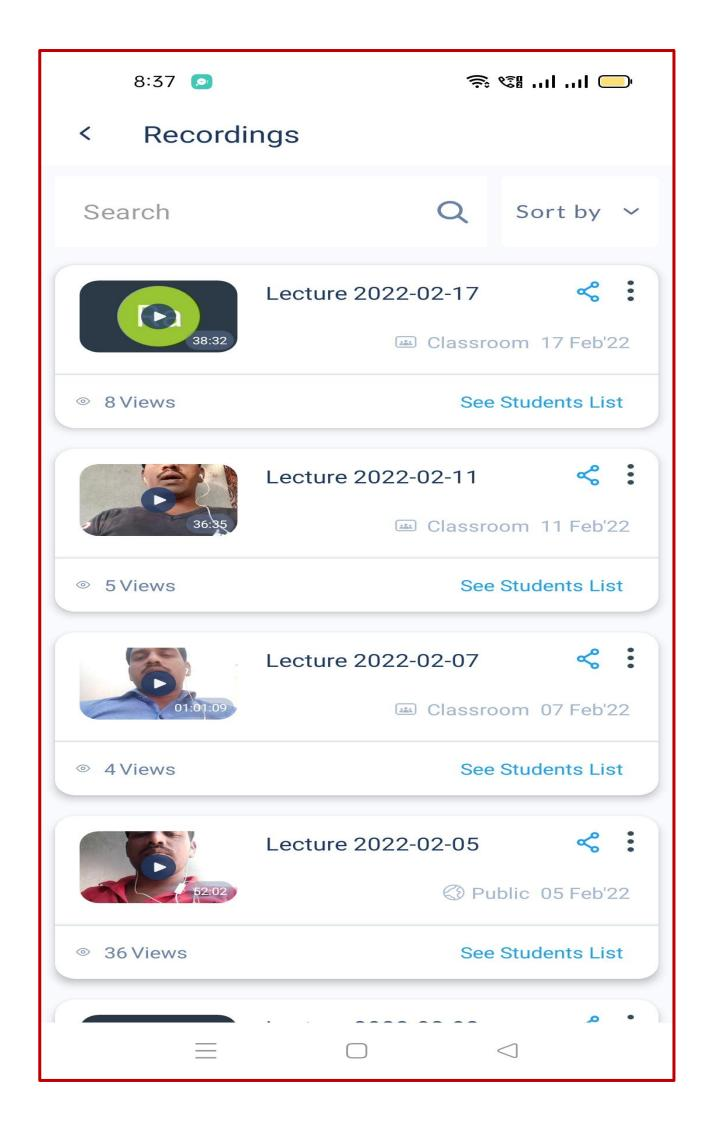


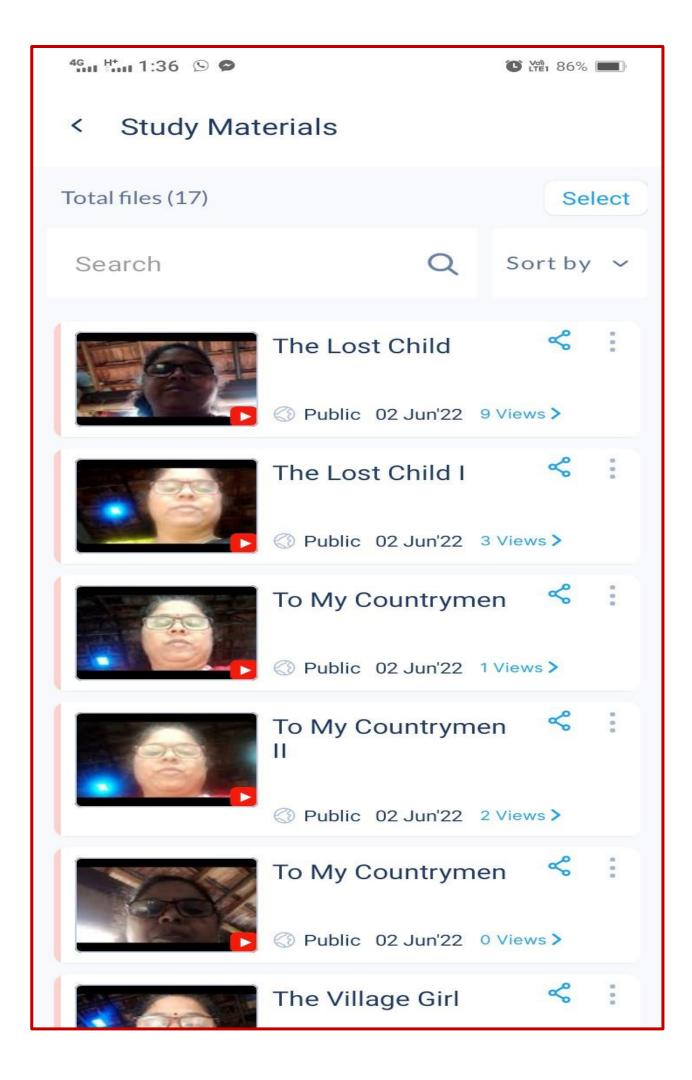
#### **Facebook Group - Department of English**



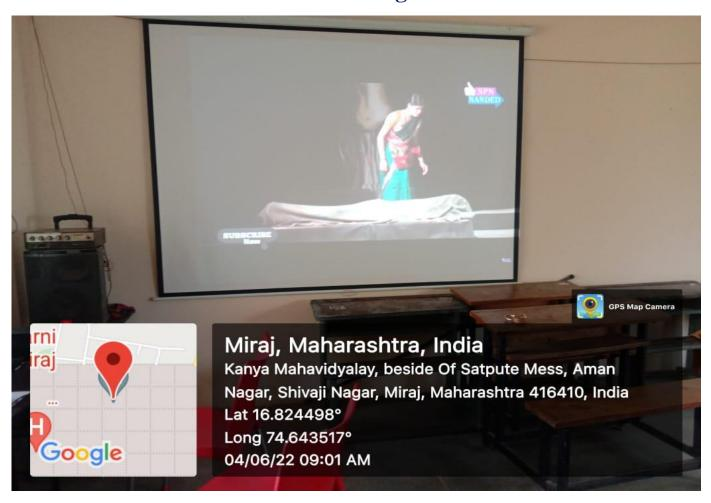
#### **Teaching with the Teachmint App**







## **Screening**





#### E-Content/YouTube Videos

https://youtu.be/eK4yNqThUh0

https://youtu.be/wRnDAWlb7T0

https://youtu.be/MUePJiue5-c

https://youtu.be/77CwZc\_tOcI

https://youtu.be/Nz6L2fOt084

https://www.youtube.com/live/5iM0BEMLouc?feature=share

https://youtu.be/C1D80Yxz5EM

https://www.youtube.com/live/Ydb2Le\_cHUM?feature=share

https://youtu.be/M3ES6sZUM1g

https://youtu.be/pqGCuNgPEIQ

https://youtu.be/nklU-7gzI4g

https://youtu.be/l-3wImczmmI

https://youtu.be/ExbbPdft3Lg

https://www.teachmint.com/tfile/lectures/b-

com/psychology/lecture2022-03-05/3d666cdf-bcfa-4e7a-a402-

c5e01cdd4ebc

https://www.youtube.com/live/8AgEJ-I-RRk?feature=share

#### WhatsApp Groups

